

#### **GOVERNMENT OF KARNATAKA**

## **DEPARTMENT OF HEALTH & FAMILY WELFARE**

## COVID-19

#### **MEDIA BULLETIN**

DATE: 27-06-2023

The first case of Corona Virus infection, which has caused a pandemic resulting in catastrophic health implications and human miseries throughout the globe, was detected in state on 08.03.2020. It was a case of international traveler returning to Bengaluru Urban.

A robust surveillance system with elaborate contingency plan is in place for limiting the spread of the disease.

In the fight against COVID-19 pandemic an effective intervention in the form of COVID vaccination has been implemented in Karnataka since January 16<sup>th</sup> 2021 as per Government of India operational guidelines.


The state is addressing the ongoing challenge of COVID 19 through the 5 pillars of Management i.e., "Test- Track- Treat- Vaccinate and Adherence to COVID Appropriate Behaviour".

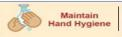
1	Today's Discharges	9
2	Total Discharges	4048239
3	Today's Tests Conducted	3266
4	Total Tests Conducted	71034142
5	Today's Positives	4
6	Total Active Cases	19
7	Deaths Reported Today	0
8	Total Covid Deaths	40315
9	Total Positive Cases	4088615
10	Positivity Rate for the day	0.12%
11	Weekly Total Positivity Rate <sup>#</sup>	0.31%
12	Case Fatality Rate (CFR) for the day	0.00
13	Weekly Case Fatality Rate <sup>#</sup>	0.00

# From 21-06-2023 to 27-06-2023

		СИМИ	LATIVE					
SI. No	Intl Airport	No of Intl flights	No of passengers	Passenger tested	Result Recived	Positive Reports	Positive (June -2023)	Positive since 2020
1	Bengaluru	33	7236	147	168	0	6	3680
2	Mangaluru	5	844	18	0	0	0	678

	Particulars	Cumulative
Α	Total Passengers screened at Air ports	3136786
В	Total Passengers tested at Airports	91682







COVID-19 Vaccination coverage report as on 27.06.2023 (3:30 PM) Source: CoWIN Portal district wise report								
	Day 892 (till 3:30 PM)	Cumulative (16.01.2021 to 27.06.2023)						
Achievement of HCW 1st dose	O	766654						
Achievement of HCW 2nd dose	0	767123						
Achievement of HCW Precaution Dose	0	545263						
Achievement of FLW 1st dose	0	946409						
Achievement of FLW 2nd dose	0	949625						
Achievement of FLW Precaution Dose	0	610754						
Achievement of 12-14 years 1st dose	0	2325353						
Achievement of 12-14 years 2nd dose	1	2150947						
Achievement of 15-17 years 1st dose	0	2816442						
Achievement of 15-17 years 2nd dose	0	2719862						
Achievement of 18-44 years 1st dose	0	29396901						
Achievement of 18-44 years 2nd dose	1	29576456						
Achievement of 44-59yrs 1st dose	1	11601267						
Achievement of 44-59yrs 2nd dose	0	11776649						
Achievement of above 60 years 1st dose	0	7321574						
Achievement of above 60 years 2nd dose	0	7450867						
Achievement of 18+ years Precaution Dose	0	6717068						
Achievement of 60+ years Precaution Dose	0	3711345						
Achievement of > 45 years 1st dose	1	18922841						
Achievement of > 45 years 2nd dose	0	19227516						
Total 1st dose administered	1	55174600						
Total 2nd dose administered	2	55391529						
Total Precaution Doses administered	0	11584430						
Total Achievement	3	122150559						
Severe AEFIs	0	2						
Serious AEFIs	0	23						

# **LABORATORY DATA**

Test done details -26-06-2023					
Date	Rapid Antigen Detection Test	RT PCR & Other methods	Total Test		
Today	2281	985	3266		
Cumulative Total (For 2023 till today)	545617	757977	1303594		
Cumulative Total (For 2022)	3165442	9977684	13143126		
Cumulative Total (For year 2021)	6954678	35436679	42391357		
Cumulative Total (for year 2020)	3726803	10469262	14196065		
Cumulative Total (Tilldate)	14392540	56641602	71034142		

	Genome Sequencing COVID -19 Variants identified till date.										
SI.	VoC/VoI	March 2021- Dec- 2021		Jan-2022- Dec-2022		Jan-Apr-2023		May & june-2023		Grand Total	
No.	Vac/vai	VOC reported	% contribution	VOC reported	% contribution	VOC reported	% contribution	VOC reported	% contribution	VOC reported	% contribution
1	Alpha	156	3.50%	-	-	-		-		156	0.76%
2	Beta	8	0.20%		-	-		-		8	0.03%
3	Delta & its Sublineages	4027	90.70%	599	4.02%					4626	22.78%
4	Others (ETA/kappa/ pango)	184	4.10%	961	6.45%	147	20.60%	23	8.42%	1315	6.47%
5	Omicron of Which	66	1.50%	13319	89.50%	564	79.32%	250	91.57%	14199	69.93%
5a	BA 1.1.529	62	93.90.%	1809	13.58%	2	0.35%			1873	13.19%
5b	BA1	4	6.10%	132	0.99%	0	0.00%			136	0.95%
5с	BA2	-		9904	74.53%	16	2.83%			9928	69.92%
5d	BA3	-	-	19	0.14%	2	0.35%	8	3.20%	21	0.14%
5e	BA4	-	-	102	0.76%	0	0.00%			102	0.71%
5F	BA5	-	-	1132	8.49%		0.00%			1132	7.97%
	(i) XBB			221	1.65%	544	96.45%	242	96.80%	1007	7.09%
	Total	4441		14879		711		273		20304	

<sup>\*</sup>Data received from SSU.









## **Programmatic Updates**

## Mental Health Counselling Data (held on 26.06.2023)

No of patients counselled	Cumulative No of patients counselled
0	2808460

1	Karnataka has operationalised State Control Room & District Control Room for real time monitoring, address
	COWIN portal issues, AEFI queries and media scanning.
02	"Corona Watch" Mobile AP-P- can be downloaded from <a href="https://covid19.karnataka.gov.inln">https://covid19.karnataka.gov.inln</a> this app you can see
	the spots visited by Positive Patients up to 14 days Prior to testing Positive. Also, it shows the nearest First
	Respondent Hospitals and Helpline numbers.
03	During the COVID-19 lockdown period, for assisting public on fever, cold, cough & respiratory
	Problems a unique helpline Number 14410 called "Apthamitra" has been started by Government of
	Karnataka. 210 lines have been reserved for receiving calls of COVID-19.
04	To know the Result of the Covid test using SRF ID, please followthe link-
	https://www.covidwar.karnataka.gov.in/service1

Appeal to Public: Any individual who has been in personal contact with COVID-19 infected person must remain in Home Isolation irrespective of having any symptoms or not. Also, should self-notify if symptomatic to nearest Government Hospital or free call "Aptamitra" Helpline 14410. Follow COVID appropriate behavior such as maintain personal hygiene, wear mask covering both nose and mouth, use tissue paper/handkerchief while coughing or sneezing, frequently wash hands with soap and water or use hand sanitizer, maintain social distance and avoid attending mass social gatherings etc.,

All the Guidelines and Advisories are available at State Health and Family Welfare Department Website:

https://karunadu.karnataka.gov.in/hfw/kannada/Pages/covid-19.aspx

Govt. of Karnataka Official COVID-19 Information Website:

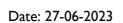
http://covid19.karnataka.gov.in

Date: 27-06-2023

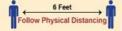
#### **COVID-19 Vaccination Program Information:**

#### Cumulative till 27.06.2023, 3:30 PM (Source: District wise coverage in CoWIN Portal) Achievement of 12-14 Achievement of 15-17 Achievement of 18-44 Achievement Health Care Worker Achievement Front Line Worker Achievement of 45+ years **Total Achievement** District of 18+ years of 60+ years Total Doses 1st Dose 2nd Dose recaution Dose SLNo BBMP 382052 373683 Belagavi Mysore Bellary Tumkur Kalaburgi Vijayapura Dakshina Kannada Dharwad Hassan Bagalkot Mandya Bangalore Urban Chitradurga Shimoga Bidar Davanagere Kolar Haveri Koppa Uttar Kannada Udupi Chikkaballapur Yaddir Bangalore Rural Ramanagara Chikamagalu Gadad Chamarajanaga Kodagu Total 2325353 2150947

District wise COVID-19 vaccination coverage











Districtwise	Abstract of	COVID-19
DISHIFTMISE	ADSLIACE OF	COAID-T3

SI. No	District Name	Today's Positives	Total Positives	Today's Discharges	Total Discharges	Total Active Cases	Today's Reported Covid Deaths	Total Covid Deaths	Death due to Non- Covid reasons
1	Bagalakote	0	41322	0	40953	0	0	369	0
2	Ballari	0	117806	0	116011	0	0	1793	2
3	Belagavi	0	101947	0	100939	0	0	1006	2
4	Bengaluru Rural	0	80827	0	79913	0	0	914	0
5	Bengaluru urban	4	1886862	4	1869849	12	0	17000	1
6	Bidar	0	30117	0	29693	0	0	420	4
7	Chamarajanagara	0	44473	0	43934	0	0	528	11
8	Chikkaballapura	0	56263	0	55800	0	0	462	1
9	Chikkamagaluru	0	58293	0	57886	0	0	407	0
10	Chitradurga	0	46719	0	46477	0	0	242	0
11	Dakshina Kannada	0	137326	0	135460	0	0	1856	10
12	Davanagere	0	58510	0	57881	0	0	629	0
13	Dharwada	0	86537	0	85116	0	0	1414	7
14	Gadag	0	30727	0	30388	0	0	339	0
15	Hassana	0	146021	0	144710	0	0	1309	2
16	Haveri	0	27305	0	26629	0	0	676	0
17	Kalaburagi	0	78026	0	77128	2	0	896	0
18	Kodagu	0	50945	0	50590	0	0	354	1
19	Kolara	0	64392	0	63725	0	0	667	0
20	Koppala	0	41621	0	41076	0	0	545	0
21	Mandya	0	102536	0	101824	0	0	712	0
22	Mysuru	0	234539	3	231962	1	0	2576	0
23	Raichuru	0	46498	0	46127	1	0	370	0
24	Ramanagara	0	31352	0	31003	0	0	349	0
25	Shivamogga	0	86315	0	85161	3	0	1150	1
26	Tumakuru	0	160993	0	159768	0	0	1225	0
27	Udupi	0	96512	0	95962	0	0	550	0
28	Uttara Kannada	0	72331	0	71511	0	0	820	0
26	Vijayanagar	0	151	2	151	0	0	0	0
30	Vijayapura	0	41285	0	40762	0	0	523	0
31	Yadagiri	0	30028	0	29817	0	0	211	0
32	Others*	0	36	0	33	0	0	3	0
	Total	4	4088615	9	4048239	19	0	40315	42

Date: 27-06-2023









## Annexure – I

	Today's Discharges							
Sl.No	District Name	Total	Patient Number*					
1	Bagalakote	0	0					
2	Ballari	0	0					
3	Belagavi	0	0					
4	Bengaluru Rural	0	0					
5	Bengaluru Urban	4	4145317 4145357 4145368 4145356					
6	Bidar	0	0					
7	Chamarajanagara	0	0					
8	Chikkaballapura	0	0					
9	Chikkamagaluru	0	0					
10	Chitradurga	0	0					
11	DakshinaKannada	0	0					
12	Davanagere	0	0					
13	Dharwada	0	0					
14	Gadag	0	0					
15	Hassana	0	0					
16	Haveri	0	0					
17	Kalaburagi	0	0					
18	Kodagu	0	0					
19	Kolara	0	0					
20	Koppala	0	0					
21	Mandya	0	0					
22	Mysuru	3	4145358 4145360 4145361					
23	Raichuru	0	0					
24	Ramanagara	0	0					
25	Shivamogga	0	0					
26	Tumakuru	0	0					
27	Udupi	0	0					
28	Uttara Kannada	0	0					
29	Vijayanagar	2	4145339 4145347					
30	Vijayapura	0	0					
31	Yadagiri	0	0					
	Total	9						

<sup>\*</sup> Patient numbers are State P Code

## Annexure - 2

No COVID-19 Death reported today.







